

F-TYPE









"JAGUAR DESIGN ENCAPSULATES AN ILLUSTRIOUS RACING BLOODLINE. DRAMATIC PROPORTIONS, GRACEFUL CONTOURS, AND AN ASSERTIVE POSTURE."

JULIAN THOMSON JAGUAR DESIGN DIRECTOR



Tap the caveat symbol to view the disclaimer related to a vehicle feature. You can also view them all here.



COUPÉ OR CONVERTIBLE?

IT'S A TOUGH ONE

☐ BUILD YOUR OWN

There is no wrong answer when choosing between coupé or convertible. Each has its own unique character, yet both offer exhilarating performance, state-of-the-art handling, and the freedom of a driver-focused experience.

VEHICLES SHOWN: F-TYPE R COUPÉ AND F-TYPE R-DYNAMIC CONVERTIBLE IN SORRENTO YELLOW WITH OPTIONAL FEATURES FITTED (MARKET DEPENDENT)



TECHNOLOGY









When the engine shuts off, F-TYPE is far from lifeless. Its new muscular, elongated bonnet sweeps back over the engine, with a pair of air vents hinting at the power that lies below. Additional fender vents feature the iconic leaper, staying true to our principles of making performance-led design as eye-catching as possible.



VEHICLE SHOWN: F-TYPE R COUPÉ IN EIGER GREY WITH OPTIONAL FEATURES FITTED (MARKET DEPENDENT)



There will be certain moments when you can't help but stand back and admire F-TYPE's smooth, streamlined contours. Sitting low on its wide rear haunches, it sweeps elegantly towards the exhausts that sit surrounded in an exquisitely crafted rear valance. This is one silhouette that will leave a lasting impression.

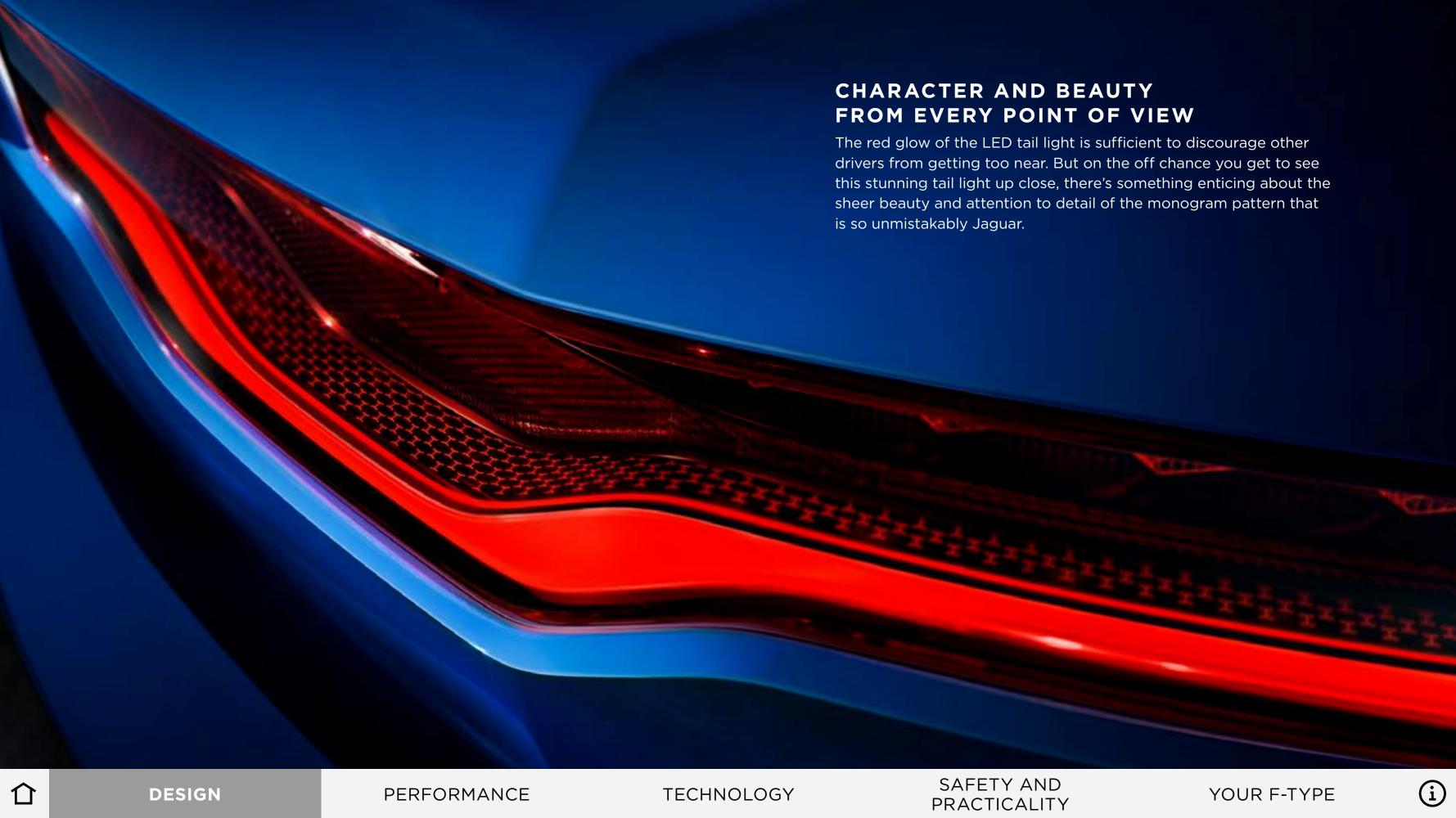



DESIGN

i

SAFETY AND

PRACTICALITY






"LUXURIOUS CRAFTSMANSHIP AND **NEW HARMONISING DETAILS"**

"When you get inside a Jaguar, it must excite your senses while standing still. F-TYPE is the most beautiful British sports car freshened both inside and out. The enhanced interior embraces new digital interaction for performance and focus, complementing F-TYPE's already tactile and engaging controls. New harmonising details also amplify that sense of occasion, and an emotional connection that our customers will never forget."

ALISTER WHELAN

INTERIOR DESIGN CREATIVE DIRECTOR









HEART, MEET MOUTH

F-TYPE is powered by the most thrilling of Jaguar's petrol engines, all of which feature innovative technologies for improved fuel consumption and CO_2 emissions, without compromising on performance. The base engine is a 2,0 litre Turbocharged, delivering 300PS; then there's a 3,0 litre Supercharged V6 with 380PS² of output and finally, at the top of the range, is a 5,0 litre Supercharged V8 with outputs of 450PS² and 575PS². The more powerful engine can take you from 0 to 100km/h in a hair-raising 3,7 seconds.

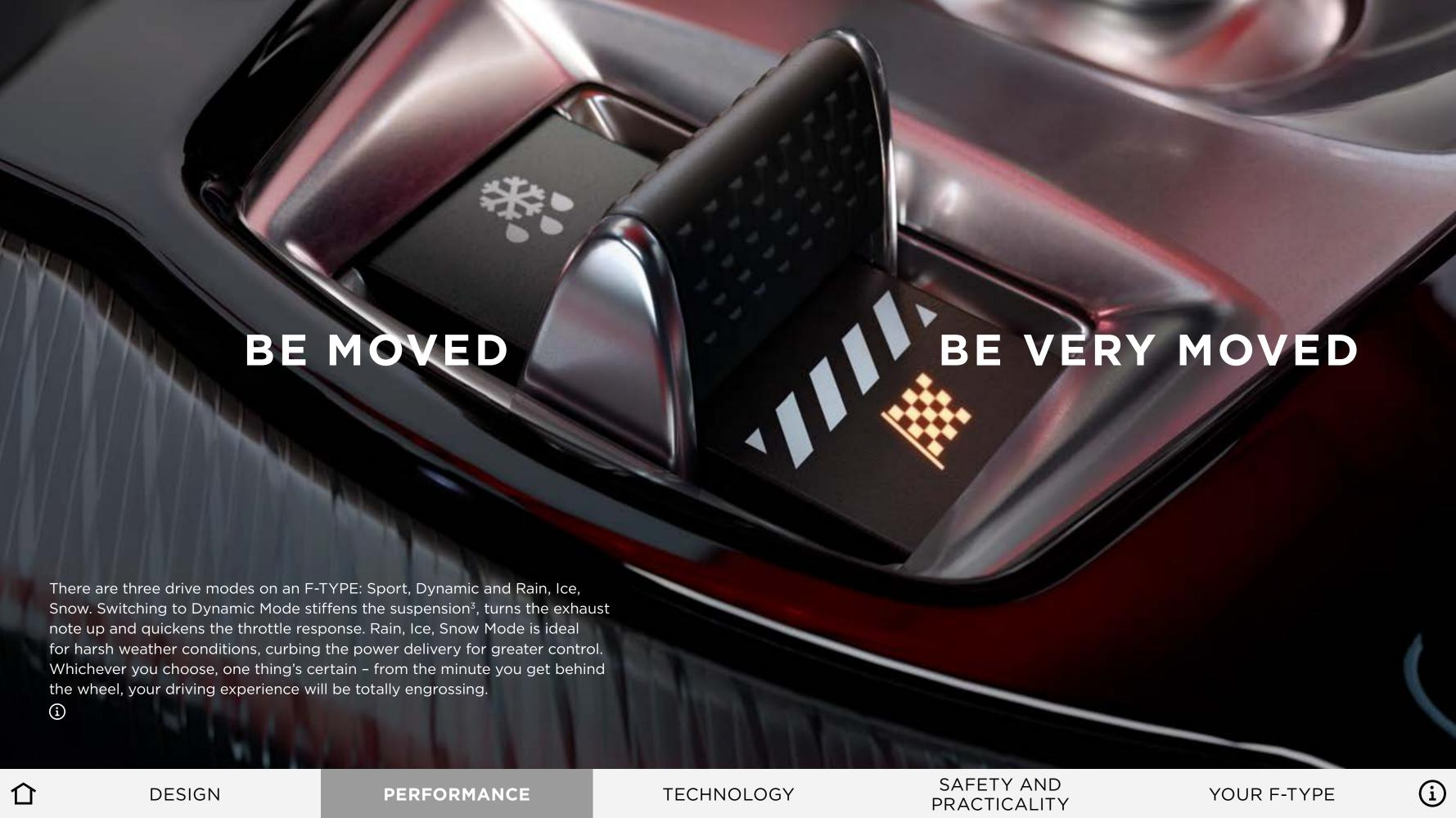


TECHNOLOGY









IT DOESN'T JUST GO LIKE THE WIND. IT WAS SHAPED BY IT


Slicing through the atmosphere, airflow streams over F-TYPE in swift, engineered lines. The rear spoiler deploys as your speed climbs, reducing lift and increasing stability even further.









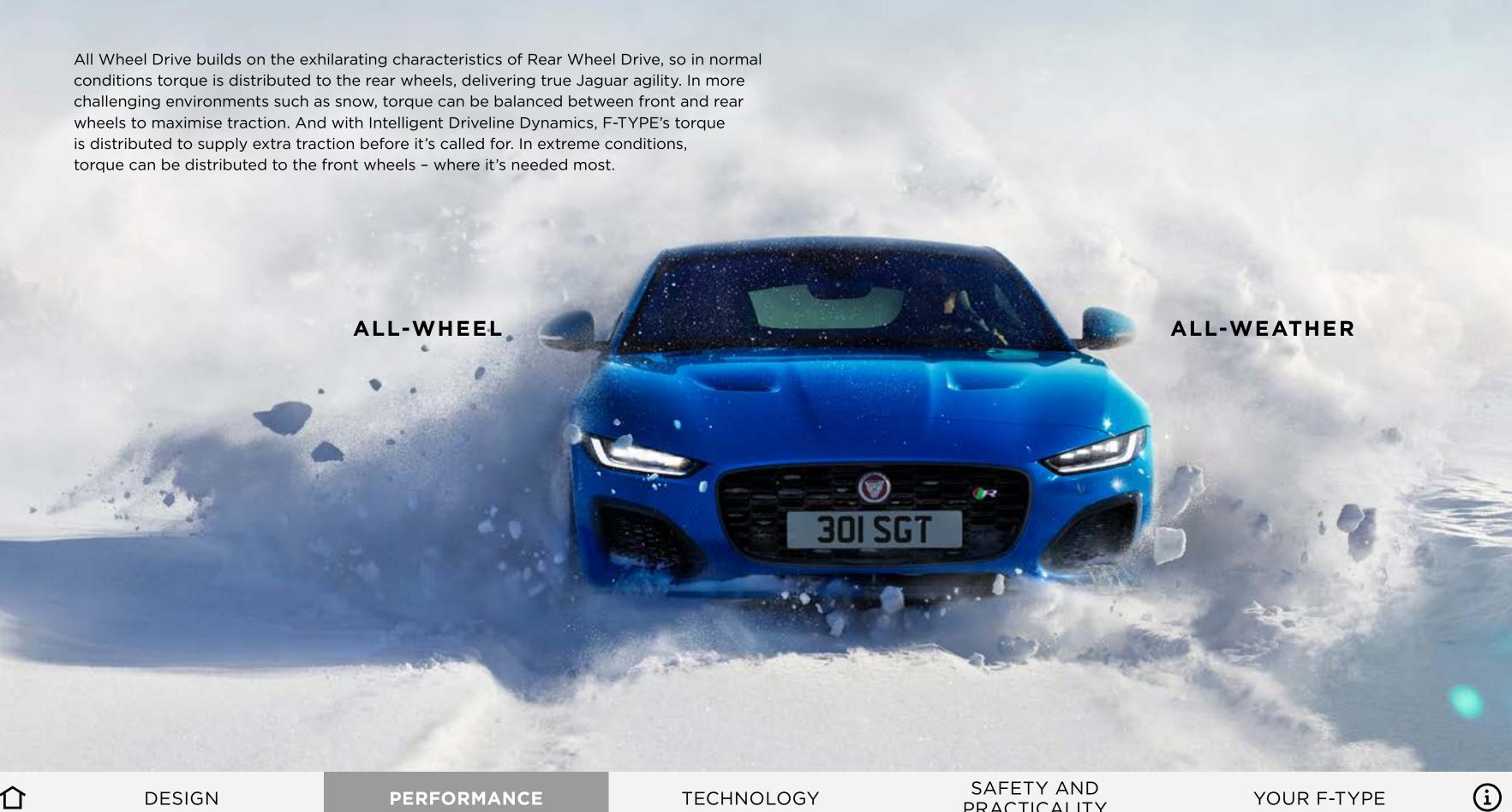


DYNAMICS THAT TURN A TRIP INTO AN ADVENTURE

TECHNOLOGY

The familiar rumble of F-TYPE sounds as you downshift into the bend. When turning, the Torque Vectoring by Braking system is activated, delivering independent braking to each of the wheels to hold you firmly on course, even during the most testing of hairpins.

SAFETY AND PRACTICALITY







THE PERFECT BODY

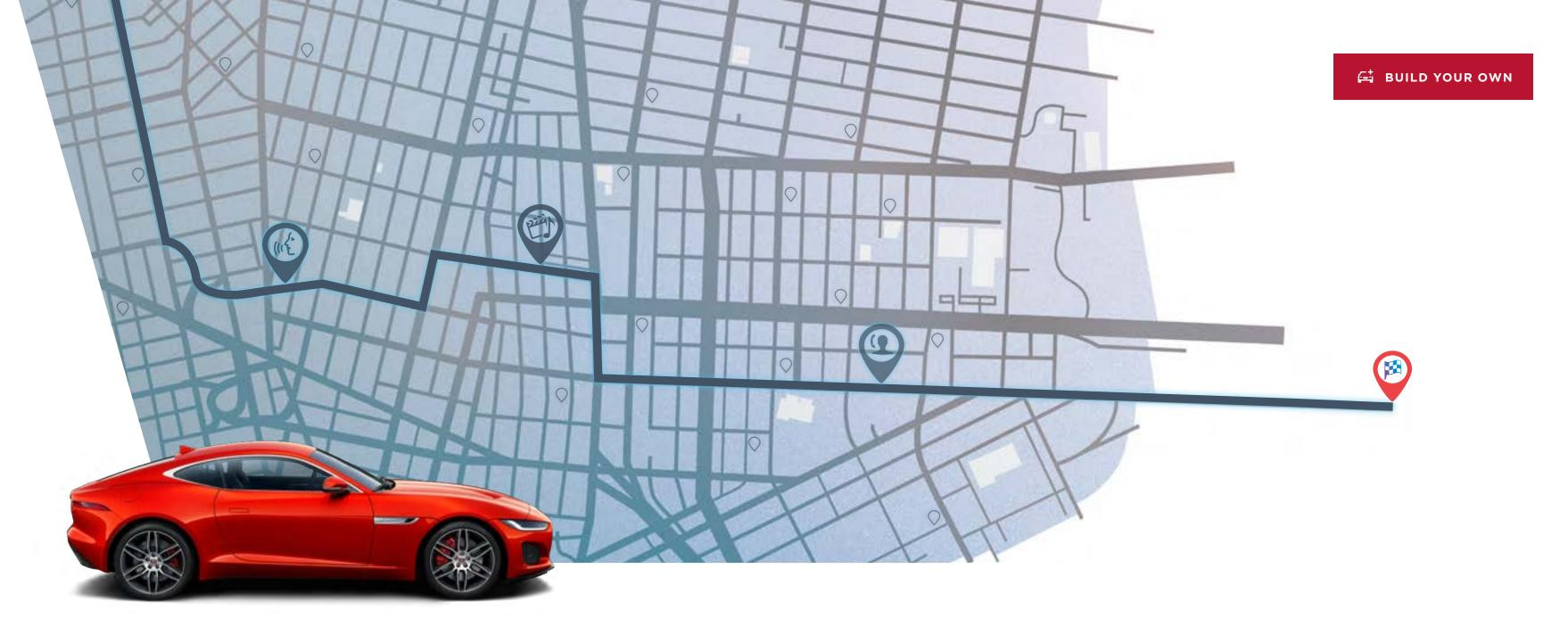
You can't help but wonder what's underneath. Substance beneath the style. Using an Aluminium⁴ alloy inclusive of state-of-the-art materials, F-TYPE's body is phenomenally strong, with a rigidity that is the perfect complement to its range of high performance engines. They couple up to produce exceptional power-to-weight and torque-to-weight ratios – figures that are synonymous with a thoroughbred sports car.

PERFORMANCE









TAKE THE WORLD WITH YOU

On those long drives, it helps to know that the world outside is only a few taps away. F-TYPE offers a fully integrated suite of technologies, including Connected Navigation Pro²⁵ with real-time traffic updates, Online Media⁶ for music streaming, and compatible smartphone integration² - all presented through your very own personalised Touchscreen.



SAFETY AND **PRACTICALITY**



STEP INTO YOUR VERY OWN CONTROL CENTRE

A 12,3" Interactive Driver Display is your link between the real and the digital. Which, with clearly defined graphics, seem not so far apart. Navigate effortlessly with 3D maps, shuffle through your favourite albums, or customise your driver display with a choice of several visual options⁷⁸.

(i)

VEHICLE SHOWN: F-TYPE R-DYNAMIC FEATURING EBONY/EBONY INTERIOR WITH OPTIONAL FEATURES FITTED (MARKET DEPENDENT)




SAFETY AND PRACTICALITY



SMART MOVES

What makes it really special, is that you can seamlessly integrate your compatible smartphone with your F-TYPE. All of your phone's most essential functions can be transferred directly to your Touchscreen with Apple CarPlay® or Android Auto™, so you can stay focused on the road whilst listening to your favourite music, getting directions and making hands-free phone calls7. With the Jaguar Remote App⁸, you can track your journeys, check your fuel level and even find your way back to the car with on-foot directions. Additionally, the app allows you to heat/cool the car before you get in, as well as unlock it.

i



BEST FEELING EVER: YOUR FAVOURITE ROAD, YOUR FAVOURITE BAND

PERFORMANCE



-

SAFETY AND PRACTICALITY

FEEL THE MUSIC WITH MERIDIAN™

Thanks to Meridian⁹ audio systems, you can now enjoy music levels to match your Jaguar's exhilarating performance.

Meridian's approach to in-car audio is all about managing the sound stage; intensifying the levels of depth, clarity and realism of the music, by using a combination of sophisticated acoustic technology and strategically positioned speakers.

Wherever you sit in the car, you'll get the same concertquality sound. Each strike of the piano, every guitar pick, horn blast, chorus and melody reveals itself with precision and texture, just as the artist intended. It's intimate, dramatic and atmospheric. And it's the most wonderful feeling.



1. MERIDIAN SOUND SYSTEM

Brings detail and clarity to everyone in the car with strategically arranged speakers and a dual-channel subwoofer to deliver a full, sophisticated sound.



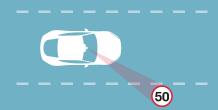
2. MERIDIAN SURROUND SOUND SYSTEM

Enjoy an engaging, authentic concert hall experience as you're enveloped in the fullness and clarity of side, front and rear speakers seamlessly integrated using Trifield™ technology.

DESIGN PERFORMANCE TECHNOLOGY PRACTICAL

IT'S WAY AHEAD OF YOU

F-TYPE is undeniably a driver's car. So, to help you focus on the sheer pleasure of driving it, we've built in some advanced safety systems designed to help avoid accidents, such as Emergency Braking. And to help relieve you from the stresses and strains of modern motoring, there are features such as Rear Camera and Front and Rear Parking Aid, to make manoeuvring about town easier.



Traffic Sign Recognition keeps you fully informed and aware on the road, by displaying speed limits and no overtaking signs in the instrument cluster where they can easily be seen.



Lane Keep Assist detects when the vehicle is unintentionally drifting out of the lane, and applies corrective torque to the steering wheel, encouraging you to guide your vehicle back.



Park Assist (Optional) can help make parking easier by steering your vehicle into and out of a suitable space. After selecting either Drive or Reverse, you only have to control the vehicle's speed and braking. Graphics and notifications will guide you through the manoeuvres.



Blind Spot Assist Pack (Optional¹⁰) can help you prevent collisions. If another car is in your blind spot when you begin to change lanes, Blind Spot Assist detects the car and applies corrective torque to encourage you to guide your vehicle away from the approaching vehicle. Rear Traffic Monitor uses the same system to alert you, via the Touchscreen, of moving vehicles during reversing.


(i)





SAFETY AND PRACTICALITY

TECHNOLOGY



DRIVE OUT DARKNESS

F-TYPE's Premium LED headlights with signature DRL give you a quality of light closer to daylight, helping to reduce driver fatigue. New to Jaguar, optional Pixel LED intelligent technology allows for the main beam to be split and help to avoid dazzling other drivers. It also adapts its width and depth to the speed you're travelling at, or when turning a corner, it bends with the curvature of the road, ensuring greater visibility in all situations.



TECHNOLOGY





STOW GEAR FOR TAKE-OFF

DESIGN

As well as a driving experience that makes even the longest journeys more exciting, F-TYPE coupé also provides a generous-sized boot: up to 509 litres¹¹ to be exact, sufficient for two large suitcases. The storage space on the convertible model will comfortably accommodate two pieces of hand luggage for a weekend trip.

(i)

VEHICLES SHOWN: F-TYPE R COUPÉ IN EIGER GREY AND F-TYPE R-DYNAMIC CONVERTIBLE IN SORRENTO YELLOW WITH OPTIONAL FEATURES FITTED (MARKET DEPENDENT)

①

PERFORMANCE

TECHNOLOGY

SAFETY AND PRACTICALITY

YOUR F-TYPE

WHICH F-TYPE IS YOUR TYPE?

F-TYPE

The new F-TYPE is every inch a thoroughbred sports car, with exceptional agility and dynamics. The Active Sports Exhaust grabs the attention of anyone within earshot, whilst the Premium LED headlights and 18" 10 spoke Gloss Sparkle Silver wheels catch the eyes. Opening the door reveals a finely crafted cockpit, with leather and suedecloth sport seats and an Interactive Driver Display⁷.

PERFORMANCE





F-TYPE R-DYNAMIC

Potent yet sophisticated, the new F-TYPE R-DYNAMIC is a celebration of unbridled motoring enjoyment, and aims to thrill everyone who sits behind the wheel. A Gloss Black body pack brings an extra touch of styling, as do the 19" split-spoke wheels in Technical Grey with contrast Diamond Turned Finish, and a Switchable Active Exhaust.



TECHNOLOGY



F-TYPE R

A more expressive version of the F-TYPE's sporting prowess, plus top-of-the-line Pixel LED headlights with signature DRL and a host of interior upgrades. On the surface, 20" 10 spoke Gloss Black wheels with contrast Diamond Turned finish are complemented by a unique Exterior Body Kit. Then, lying beneath, Jaguar performance at its most compelling – a 575PS engine supported by an enhanced chassis, with purpose-built suspension upgrades.

PERFORMANCE





FIRST EDITION

Dashing and energetic. The new F-TYPE First Edition has head-turning appeal, with its Dark Satin Grey Exterior Design Pack and 20" Diamond Turned 5 spoke wheels in Gloss Technical Grey creating a fearless statement. The interior follows suit, with monogram embroidery on Windsor leather Performance seats in a choice of Ebony/Light Oyster stitch or Mars Red/Flame stitch, and exclusive First Edition treadplates and scripting to the Aluminium instrument panel finisher.

PERFORMANCE



TECHNOLOGY



CREATE YOUR OWN









> BUILD YOUR OWN

> FIND A RETAILER

> COMPARE OUR VEHICLES

> KEEP ME INFORMED





SAFETY AND PRACTICALITY

F-TYPE ACCESSORIES

Jaguar Accessories can be purchased through your Jaguar Retailer and added at any stage of the vehicle's life – not just when it's new. Jaguar approved accessories are designed, tested and manufactured to the same exacting standards as the original equipment fitted to your vehicle. For more information and to see the full list of accessories please visit accessories.jaguar.com. You can also include accessories when you configure your F-TYPE at jaguar.com





Follow us on: FOY D







THE WORLD OF JAGUAR

Your Jaguar drives with an instinct for performance, refined through decades of innovative design and engineering. Power and agility are combined with elegance and grace to deliver a vehicle like no other, a showcase taken even further by Special Vehicle Operations. As a celebration of Jaguar, we've also created a range of experiences and the Jaguar Lifestyle Collection. Added to which, we've even returned to the track with Jaguar Racing. Delve into our world of fearless creativity.









> BOOK AN EXPERIENCE

> SPECIAL VEHICLE OPERATIONS

PERFORMANCE

> THE JAGUAR COLLECTION

> JAGUAR RACING





DISCLAIMERS

DESIGN	¹Optional feature.
	² Market dependent.
PERFORMANCE	³ Engine dependent.
	⁴ Up to 85 percent aluminium content based on volume for body structure excluding doors, bonnet and tailgate.
	² Market dependent.
	⁵ Contains subscription services that can be extended after the initial term as advised by your Jaguar Retailer.
	⁶ Available as part of Online Pack.
	⁷ All in-car features should be used by drivers only when safe for them to do so. Drivers must ensure they are in full control of the vehicle at all times.
> TECHNOLOGY	⁸ InControl features, options and their availability remain market dependent - check with your Jaguar Retailer for
, iteliideedi	local market availability and full terms. Information and images displayed in relation to the InControl technology,
	including screens or sequences, are subject to software updates, version control and other system/visual changes
	depending on options selected. Mobile network connectivity cannot be guaranteed in all locations. Remote App
	will need to be downloaded from the Apple/Play Store.
	⁹ Meridian is a registered trademark of Meridian Audio Ltd. Trifield and the three fields device is a trademark of Trifield Productions Ltd. Features and their availability may differ by vehicle specification and market.

TECHNOLOGY



DISCLAIMERS

> SAFETY AND PRACTICALITY	¹⁰ Linked feature. ¹¹ Volume as measured by simulating the loadspace filled with liquid.
> YOUR F-TYPE	⁷ All in-car features should be used by drivers only when safe for them to do so. Drivers must ensure they are in full control of the vehicle at all times.



AT YOUR SERVICE

As well as providing a range of exclusive services and lifestyle products, the World of Jaguar makes owning and driving carefree and easy.

> CUSTOMER SERVICE

> ROADSIDE ASSISTANCE

> FINANCIAL SERVICES

> FLEET & BUSINESS

IMPORTANT NOTICE

Jaguar Land Rover Limited is constantly seeking ways to improve the specification, design and production of its vehicles, parts and accessories and alterations take place continually. Whilst every effort is made to produce up to date literature, this brochure should not be regarded as an infallible guide to current specifications or availability, nor does it constitute an offer for the sale of any particular vehicle, part or accessory. Distributors and retailers are not agents of Jaguar Land Rover Limited by any express or implied undertaking or representation.

COLOURS

Images colours reproduced here are provided for illustrative purposes only. Colours reproduced on-screen and may therefore vary compared to the actual finish. The company reserves the right to alter or withdraw any colour finish without notice. Some of these colours may not be obtainable in your country. Please check availability of colours and current specifications with your Jaguar Retailer. Distributors and retailers are not agents of Jaguar Land Rover Limited and have absolutely no authority to bind Jaguar Land Rover Limited to any express or implied undertaking or representation.

ENVIRONMENTAL INNOVATION AT JAGUAR

Jaguar is committed to reducing dependency on fossil fuels, using fewer natural resources and creating less waste as part of our approach to responsible and sustainable business development.

Search 'Jaguar Environmental Innovation' for more details.

Castrol EDGE Professional exclusively recommended by Jaguar.
Meridian is the registered trademark of Meridian Audio Ltd.
HomeLink® is the registered trademark of Gentex Corporation.
The Bluetooth® wordmark and logos are owned by the Bluetooth SIG, Inc. and any use of such marks by Jaguar Land Rover Limited is under license. iPhone and Apple CarPlay are trademarks of Apple Inc., registered in the US and other countries.

The navigation system must always be used in conditions that will not affect the driver's ability to drive safely or affect the safety of other road users. Android Auto is a trademark of Google Inc.

Jaguar Land Rover Limited Registered Office: Abbey Road, Whitley, Coventry, CV3 4LF, United Kingdom Registered in England Number: 1672070 jaguar.com

© Copyright Jaguar Land Rover Limited 2019







F-TYPE COUPÉ - TECHNICAL SPECIFICATION

POWERTRAIN	P300	P380 Automatic		P450 Automatic		P575 Automatic	
Transmission	Automatic						
Driveline: All Wheel Drive (AWD) or Rear Wheel Drive (RWD)	RWD	RWD	AWD	RWD	AWD	AWD	
Maximum power (PS/kW/rpm)	300/221/5.500	380/280/6.250	380/280/6.250	450/331/6.000	450/331/6.000	575/423/6.500	
Maximum torque (Nm/rpm)	400/1.500-4.500	460/4.500-5.000	460/4.500-5.000	580/2.500-5.000	580/2.500-5.000	700/3.500-5.000	
Capacity (cc)	1.997	2.995	2.995	5.000	5.000	5.000	
No, of cylinders/Valves per cylinder	4/4	6/4	6/4	8/4	8/4	8/4	
Cylinder layout	Inline	Vee	Vee	Vee	Vee	Vee	
Bore/stroke (mm)	83/92,3	84,5/89	84,5/89	92,5/93	92,5/93	92,5/93	
Compression ratio (:1)	9,5 +/- 0,5	10,5	10,5	9,5	9,5	9,5	
PERFORMANCE							
Acceleration (secs) 0-100 km/h (0-60mph)	5,7 (5,4)	4,9 (4,8)	5,1 (4,9)	4,6 (4,4)	4,6 (4,4)	3,7 (3,5)	
Acceleration (secs) 80-120 km/h (50-75mph)	3,7 (3,7)	3,1 (3,1)	3,3 (3,3)	2,9 (2,9)	3,0 (3,0)	2,3 (2,3)	
Maximum speed km/h(mph)	250 (155)	275 (171)	275 (171)	285 (177)	285 (177)	300 (186)	
WEIGHTS (kg)*							
Unladen weight (EU)**	1.595	1.647	1.726	1.735	1.818	1.818	
Unladen weight (DIN)†	1.520	1.572	1.651	1.660	1.743	1.743	
Gross Vehicle Weight (GVW)	1.925	2.050	2.150	2.050	2.150	2.150	

F-TYPE COUPÉ - TECHNICAL SPECIFICATION

FUEL ECONOMY Fuel tank capacity – useable litres Gasoline Particulate Filter (GPF)		P300	800 P380*		P450		P575 70 ■	
		63 70		0	7			
			-					
NEDC EQUIVAL	ENT (NEDC2)*	**	Class E RWD	Class E		Class E		Class E
Driveline				RWD	AWD	RWD	AWD	AWD
NEDCO	Urban	l/100km (mpg)	10,3 (27,4)	12,0 (23,5)	12,4 (22,8)	15,2 (18,6)	15,5 (18,3)	15,7 (18,0)
NEDC2 Consumption	Extra Urban	l/100km (mpg)	6,8 (41,5)	6,6 (42,8)	6,9 (40,9)	8,0 (35,2)	8,5 (33,4)	8,3 (33,9)
Consumption	Combined	l/100km (mpg)	8,1 (34,9)	8,6 (32,9)	8,9 (31,7)	10,6 (26,5)	11,0 (25,7)	11,0 (25,6)
NEDCO	Urban	(g/km)	235	285	295	348	353	359
NEDC2 CO ₂ Emissions	Extra Urban	(g/km)	156	158	165	183	194	191
	Combined	(g/km)	184	203	211	244	252	252
WLTP [†]								
	Low	I/100km (mpg)	13,3 - 13,5 (21,3 - 21,0)	_	_	17,1 - 17,6 (16,5 - 16,0)	17,5 - 17,7 (16,2 - 15,9)	17,5 (16,2)
\	Medium	l/100km (mpg)	9,6 - 9,9 (29,4 - 28,6)	_	_	10,5 - 10,9 (27,0 - 26,0)	10,9 - 11,1 (26,0 - 25,3)	10,9 (26,0)
WLTP	High	l/100km (mpg)	8,3 - 8,6 (33,9 - 32,9)	_	_	9,0 - 9,2 (31,3 - 30,8)	9,1 - 9,5 (31,0 - 29,8)	9,0 (31,3)
Consumption	Extra High	l/100km (mpg)	8,9 - 9,1 (31,9 - 31,0)	-	_	9,5 - 9,7 (29,8 - 29,0)	9,8 - 10,1 (28,9 - 28,0)	9,5 (29,6)
	Combined	l/100km (mpg)	9,4 - 9,7 (29,9 - 29,2)	_	_	10,5 - 10,8 (26,8 - 26,1)	10,8 - 11,1 (26,1 - 25,4)	10,7 (26,4)
WLTP CO ₂ Emissions	Low	(g/km)	302 - 306	_	_	389 - 401	397 - 403	398
	Medium	(g/km)	218 - 225	_	_	238 - 247	247 - 253	247
	High	(g/km)	190 - 195	_	_	205 - 208	207 - 215	205
	Extra High	(g/km)	201 - 207	_	_	215 - 221	222 - 229	217
	Combined	(g/km)	215 - 220	_	_	239 - 246	246 - 253	243

[■] Standard — Not available.

^{*}Engine data has not been re-certified in 2019. Data shown conforms to the 2017 NEDC certification. **The figures provided are NEDC2 calculated from official manufacturer's WLTP tests in accordance with EU legislation. For comparison purposes only. Real world figures may differ. CO₂ and fuel economy figures may vary according to wheel fitment and optional extras fitted. NEDC2 are figures calculated using a Government formula from WLTP figures equivalent to what they would have been under the old NEDC test. The correct tax treatment can then be applied. †WLTP is the new official EU test used to calculate standardised fuel consumption and CO₂ figures for passenger cars. It measures fuel, energy consumption, range and emissions. This is designed to provide figures closer to real-world driving behaviour. It tests vehicles with optional equipment and with a more demanding test procedure and driving profile. Figures are shown as a range under WLTP testing measures. The lowest figures refer to the most economical/lightest set of options. The highest figures refer to the least economical/heaviest set of options. WLTP legislation dictates that where there is <5g CO₂ variance between the lowest and highest figures, only the highest is declared.

F-TYPE CONVERTIBLE - TECHNICAL SPECIFICATION

POWERTRAIN	P300	P380 Automatic		P450 Automatic		P575 Automatic	
Transmission	Automatic						
Driveline: All Wheel Drive (AWD) or Rear Wheel Drive (RWD)	RWD	RWD	AWD	RWD	AWD	AWD	
Maximum power (PS/kW/rpm)	300/221/5.500	380/280/6.250	380/280/6.250	450/331/6.000	450/331/6.000	575/423/6.500	
Maximum torque (Nm/rpm)	400/1.500-4.500	460/4.500-5.000	460/4.500-5.000	580/2.500-5.000	580/2.500-5.000	700/3.500-5.000	
Capacity (cc)	1.997	2.995	2.995	5.000	5.000	5.000	
No, of cylinders/Valves per cylinder	4/4	6/4	6/4	8/4	8/4	8/4	
Cylinder layout	Inline	Vee	Vee	Vee	Vee	Vee	
Bore/stroke (mm)	83/92,3	84,5/89	84,5/89	92,5/93	92,5/93	92,5/93	
Compression ratio (:1)	9,5 +/- 0,5	10,5	10,5	9,5	9,5	9,5	
PERFORMANCE							
Acceleration (secs) 0-100 km/h (0-60mph)	5,7 (5,4)	4,9 (4,8)	5,1 (4,9)	4,6 (4,4)	4,6 (4,4)	3,7 (3,5)	
Acceleration (secs) 80-120 km/h (50-75mph)	3,7 (3,7)	3,1 (3,1)	3,3 (3,3)	2,9 (2,9)	3,0 (3,0)	2,3 (2,3)	
Maximum speed km/h(mph)	250 (155)	275 (171)	275 (171)	285 (177)	285 (177)	300 (186)	
WEIGHTS (kg)*							
Unladen weight (EU)**	1.615	1.667	1.746	1.735	1.838	1.838	
Unladen weight (DIN)†	1.540	1.592	1.671	1.660	1.763	1.763	
Gross Vehicle Weight (GVW)	1.925	2.050	2.150	2.050	2.150	2.150	

F-TYPE CONVERTIBLE - TECHNICAL SPECIFICATION

FUEL ECONOMY Fuel tank capacity – useable litres Gasoline Particulate Filter (GPF)		P300	P300 P380*		P450		P575	
		63	7	' O	70		70	
			-					
NEDC EQUIVAL	ENT (NEDC2)	**	Class E	Class E		Class E		Class E
Driveline			RWD	RWD	AWD	RWD	AWD	AWD
NIED 00	Urban	l/100km (mpg)	10,3 (27,4)	12,0 (23,5)	12,4 (22,8)	15,2 (18,6)	15,5 (18,3)	15,7 (18,0)
NEDC2	Extra Urban	l/100km (mpg)	6,8 (41,5)	6,6 (42,8)	6,9 (40,9)	8,0 (35,2)	8,5 (33,4)	8,3 (33,9)
Consumption	Combined	l/100km (mpg)	8,1 (34,9)	8,6 (32,9)	8,9 (31,7)	10,6 (26,5)	11,0 (25,7)	11,0 (25,6)
NEDGO	Urban	(g/km)	235	285	295	348	353	359
NEDC2	Extra Urban	(g/km)	156	158	165	183	194	191
CO ₂ Emissions	Combined	(g/km)	184	203	211	244	252	252
WLTP [†]								
	Low	l/100km (mpg)	13.3 - 13.5 (21.2 - 21.0)	_	_	17,1 - 17,6 (16,5 - 16,1)	17,5 - 17,8 (16,1 - 15,9)	17,5 (16,2)
\	Medium	l/100km (mpg)	9.7 - 9.9 (29.2 - 28.5)	_	_	10,5 - 10,8 (26,9 - 26,1)	10,9 - 11,1 (25,9 - 25,3)	10,9 (26,0)
WLTP	High	l/100km (mpg)	8.4 - 8.6 (33.4 - 32.8)	_	_	9,1 - 9,2 (31,2 - 30,8)	9,2 - 9,4 (30,8 - 30,0)	9,0 (31,3)
Consumption	Extra High	l/100km (mpg)	9.0 - 9.2 (31.3 - 30.8)	_	_	9,6 - 9,7 (29,5 - 29,0)	9,8 - 10,0 (28,8 - 28,2)	9,5 (29,6)
	Combined	l/100km (mpg)	9.6 - 9.7 (29.6 - 29.0)	_	_	10,6 - 10,8 (26,6 - 26,1)	10,9 - 11,1 (26,0 - 25,5)	10,7 (26,4)
WLTP CO ₂ Emissions	Low	(g/km)	303 - 306	_	_	390 - 400	399 - 404	398
	Medium	(g/km)	220 - 225	_	_	239 - 246	248 - 253	247
	High	(g/km)	192 - 196	_	_	206 - 208	208 - 214	205
	Extra High	(g/km)	205 - 208	_	_	218 - 221	223 - 227	217
	Combined	(g/km)	217 - 221	_	_	241 - 246	247 - 252	243

[■] Standard — Not available.

^{*}Engine data has not been re-certified in 2019. Data shown conforms to the 2017 NEDC certification. **The figures provided are NEDC2 calculated from official manufacturer's WLTP tests in accordance with EU legislation. For comparison purposes only. Real world figures may differ. CO₂ and fuel economy figures may vary according to wheel fitment and optional extras fitted. NEDC2 are figures calculated using a Government formula from WLTP figures equivalent to what they would have been under the old NEDC test. The correct tax treatment can then be applied. †WLTP is the new official EU test used to calculate standardised fuel consumption and CO₂ figures for passenger cars. It measures fuel, energy consumption, range and emissions. This is designed to provide figures closer to real-world driving behaviour. It tests vehicles with optional equipment and with a more demanding test procedure and driving profile. Figures are shown as a range under WLTP testing measures. The lowest figures refer to the most economical/lightest set of options. The highest figures refer to the least economical/heaviest set of options. WLTP legislation dictates that where there is <5g CO₂ variance between the lowest and highest figures, only the highest is declared.

F-TYPE COUPÉ & CONVERTIBLE - DIMENSIONS

Overall Length 4.470mm

Overall Width (inc. mirrors) 2.042mm

(mirrors folded) 1.923mm

Overall Height

Coupé 1.311mm / Convertible 1.307mm

Wheelbase 2.622mm

Front Track 1.596mm*

Rear Track 1.647mm**

Ground Clearance from 100mm


Turning Circle (kerb-to-kerb)

RWD 10,63m / AWD 11,27m

Loadspace Volume

Coupé Dry[†] 336 litres / Wet^{††} 509 litres Convertible Dry[†] 132 litres / Wet^{††} 233 litres





^{*1.584}mm on 20" wheels. **1.628 on 20" wheels. 1.610mm on R. †Dry: Volume as measured with VDA-compliant solid blocks (200mm x 50mm x 100mm). †*Wet: Volume as measured by simulating the loadspace filled with liquid.